ANIMAL SCIENCES

ARTIFICIAL FEEDING OF *BIRGUS LATRO* (L., 1767) (ANOMURA: COENOBITIDAE) AS AN ALTERNATIVE TO NATURAL DIET: PERSPECTIVE FOR CONSERVATION BREEDING*

Sulistiono¹, R. Affandi¹, D.M. Wildan¹, D. Jusadi², S. Samson³, S.G. Akmal^{4,5}, Yonvitner^{1,5}, J. Patoka⁴

 ¹Bogor Agricultural University, Faculty of Fisheries and Marine Sciences, Department of Aquatic Resources Management, Bogor, Indonesia
²Bogor Agricultural University, Faculty of Fisheries and Marine Sciences, Department of Aquaculture, Bogor, Indonesia
³Mulawarman University, Faculty of Fisheries and Marine Sciences, Department of Aquatic Resources Management, Samarinda, Indonesia
⁴Czech University of Life Sciences Prague, Faculty of Agrobiology, Food and Natural Resources, Department of Zoology and Fisheries, Prague, Czech Republic
⁵IPB University, The Institute for Research and Community Service, Centre for Coastal and Marine Resources Studies, Bogor, Indonesia

The coconut crab *Birgus latro* (L., 1767), also known as the robber crab, is an endangered terrestrial anomuran facing extinction due to accelerating overexploitation and habitat destruction. It is therefore crucial to develop methods of its culture in captivity. Generally, an artificial diet is beneficial and important to formulate a specific content of decapod crustaceans feed. Thus, we decided to test different food treatments including pellets and coconut to feed adults of *B. latro* in captivity from December 2018 to May 2019. The survival rate of coconut crabs was high in all tested groups (80–100 %). The potential use of artificial feeding in stocked *B. latro* feeding was confirmed. Thus we recommend future experiments to ascertain which food formula will be the best one for the species' culture in conservation programs.

coconut crab, robber crab, hermit crab, survival, food, Indonesia

doi: 10.7160/sab.2022.530203 Received for publication on August 28 2021 Accepted for publication on February 14, 2022

INTRODUCTION

The coconut or robber crab, *Birgus latro* (L., 1767), is a terrestrial hermit crab (Anomura: Coenobitidae) native throughout the islands in the western Pacific and Indian Oceans (K e s s l e r, 2006; D r e w et al., 2010) with the northernmost population in Okinawa

Island (O k a et al., 2021). With body weight up to 4 kg, 20 cm in carapace width and 78 cm in walking leg span, this is the largest living terrestrial arthropod in the world (L a v e r y et al., 1996). This species has the highest carapace abrasion resistance among all arthropods (I n o u e et al., 2021a) and robust claws (I n o u e et al., 2021b). It is an endangered marine

^{*} Supported by the European Regional Development Fund (Project No. CZ.02.1.01/0.0/0.0/16_019/0000845 'Centre for the investigation of synthesis and transformation of nutritional substances in the food chain in interaction with potentially harmful substances of anthropogenic origin: comprehensive assessment of soil contamination risks for the quality of agricultural products') and by The Indonesian Crayfish Research Group.

decapod crustacean facing extinction due to accelerating overexploitation (A m e s b u r y, 1980; S a t o, Y o s e d a, 2008; D r e w et al., 2010; S u l i s t i o n o et al., 2019; L o g a n i m o c e et al., 2020) with negative impact on genetic diversity and genetic population structure (Y o r i s u e et al., 2020).

Indonesia is the Southeast Asian island country covering three biodiversity hotspots (Sahul, Sundaland, and Wallacea) where numerous endemic crustaceans occur (Patoka et al., 2017; Ng, Wowor, 2019; Yonvitner et al., 2020). Birgus latro can generally be found there in the eastern part of the country, namely, Sulawesi, East Kalimantan, Nusa Tenggara, Maluku, North Maluku, and Papua, including smaller islands, islets, and atolls in the surroundings. Regarding its enormous size and robust body, B. latro is popular for human consumption and has been intensively harvested in several regions in Indonesia, e.g. in North Maluku, North Sulawesi, Central Sulawesi, Southeast Sulawesi, and even in remote islands such as Derawan Archipelago (East Kalimantan Province). This species is highly valuated on the market: USD 14.0-24.5 per individual of 1-2 kg body weight in the field; USD 52.5 per 1 kg in restaurants (Sulistiono et al., 2014, 2016). Even though human poisoning is also possible when B. latro eats the sea mango Cerbera manghas L. (Maillaud et al., 2010), it is consumed as a luxury food also in other regions across its native range (Kessler, 2006; Buden, 2012). Moreover, some locals believe that its meat is efficacious as an aphrodisiac (Sulistiono et al., 2009).

Even if huge amount of up to 138 000 eggs is produced as a single batch each year by adult female, just less than 0.1 % reach the adult stage (Helagi et al., 2015). Thus, due to the aforementioned harvesting and slow reproductive rate, this hermit crab populations have declined. Currently, it is extinct in the wild in mainland Australia, Madagascar, and Mauritius (Drew et al., 2010; Caro et al., 2020)the largest terrestrial decapod, is under threat in most parts of its geographical range. Its life cycle involves two biomes (restricted terrestrial habitats near the coast, and salt water currents of the tropical Indian and Pacific Oceans. For this reason, and since its decline in many of the remaining island populations, it was listed in the IUCN Red List of Threatened Species in 1981 and currently is classified as vulnerable (C u m b e r l i d g e, 2020).

Birgus latro plays an essential and partly irreplaceable ecological role, e.g. by opportunistic omnivorous behaviour including the consumption of fruit and pith of fallen tree, predation, scavenging various carrions (D r e w et al., 2010; K r i e g e r et al., 2016), and by a wider distribution of coconuts which are dragged to burrows for later consumption but some of them are not consumed and subsequently germinate (A l e x a n d e r, 1979). Since this terrestrial anomuran can serve as an indicator organism of the quality of seashore waters, coastal forests and scrubland, it is a perfect candidate as an umbrella and flagship species for increasing awareness on conservation of endangered tropical islands (Wang et al., 2007; Caro et al., 2020) the largest terrestrial decapod, is under threat in most parts of its geographical range. Its life cycle involves two biomes (restricted terrestrial habitats near the coast, and salt water currents of the tropical Indian and Pacific Oceans. In Indonesia, trade with B. latro is regulated by the Government Regulation (PP) No. 9 (1999) on the administration of commodity futures trading (Penyelenggaraan Perdagangan Berjangka Komoditi). Despite the protection of *B. latro* in certain regions (R e a d et al., 2010; H a m a s a k i et al., 2011; Sulistiono et al., 2019) locals frequently do not respect the restrictions and still hunt this crustacean for consumption (Patankar, D'Souza, 2012). Due to their attractive colouration (Caro, Morgan, 2018; Nokelainen et al., 2018), some individuals are also harvested for preservation and exported and traded as a curious product of nature (see e.g. https:// www.pontusnaturalart.com/product-page/extra-largefilled-birgus-latro-coconut-crab-taxidermy or https:// www.terraquagroup.it/en/home/986-birgus-latro-bluesulawesi-rarita--800884.html).

In light of the above information, it is important to protect this species by effective management, including establishing conservation areas and replenishing and strengthening wild populations by artificial breeding (Wang et al., 2007; Sugizaki et al., 2010). The methodology of larval cultivation of marine zoeae and megalopae has already been published (H a m a s a k i et al., 2009, 2015; Sugizaki et al., 2010; O h a s h i et al., 2019), and also the methodology for rearing after the megalopal stage in the terrestrial environment is known (H a m a s a k i et al., 2013, 2014).

Stocking and keeping of selected adults to start the reproduction in captivity is one of the possible

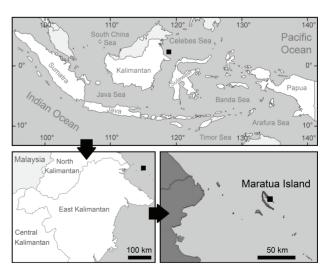


Fig. 1. Map of Indonesia with the experimental site on Maratua Island (indicated by black square)

approaches to improve the culture and our knowledge about this species. In experiments, natural food is usually used, but artificial food brings new possibilities and numerous advantages on managing the diet content of kept animals. After the preliminary study (Sulistiono et al., 2019), we decided to continue with modified food treatments and feeding frequency to establish a feasible method supporting the keeping and culture of this endangered hermit crab in captivity.

MATERIAL AND METHODS

Locality

Adult individuals of *B. latro* were collected using trap nets baited by pieces of coconut in Bulingisan, Derawan, and Maratua Islands (Derawan Archipelago, East Kalimantan Province, Indonesia). The experiment was conducted in Alulu bay, Maratua Island $(2^{\circ}15'11.6"N, 118^{\circ}37'25.2"E)$ (Figs. 1, 2a) from December 2018 to May 2019. This location is known for the occurrence of a well established *B. latro* population with numerous adults and crablets (Fig. 2b, c). Selected adults were kept separately in opaque plastic boxes $(0.7 \times 0.4 \times 0.4 m)$ equipped with a lid, wooden shelter, food dish, and containers with both freshwater and seawater (Figs. 2c, 3).

Food treatment

Four types of food treatment of different formulas were used in the experiment: (A) pellets (composition: wheat flour 60 %, coconut powder 30 %, fish powder 5 %, vitamin mixture 2 %, and minerals 3 %) and coconut pieces; (B) pellets (composition: wheat flour 40 %, coconut powder 50 %, fish powder 5 %, vitamin mixture 2 %, and minerals 3%) and coconut pieces; (C) pellets (composition: wheat flour at 20 %, coconut powder 70 %, fish powder 5 %, vitamin mixture 2 %, and minerals 3 %) and coconut pieces; and (D) coconut pieces only. Pellets were produced in a laboratory at the IPB University, Bogor, Indonesia. Raw materials were crushed, mixed, and extruded, produced pellets were dried, and packed. Feeding frequency in treatments A-C was twice per week (Monday and Wednesday) in case of pellets and once per week (Friday) in case of coconut pieces, while three times per week in case of the treatment D. All doses were 40-70 g depending on animals' body weight (ca. 9 % of their total body weight). Water was changed once per month. Food was always consumed for the most part and waste was removed daily.

Experimental groups characteristics

By the onset of the experiment, the treatment groups (A–D) of *B. latro* adults showed the follow-

ing characteristics: (A) total number of individuals (*n*) = 8, weight mean 196.5 \pm 121.2 g (118.0 + 121.5 + 123.5 + 139.5 + 144.3 + 224.0 + 225.0 + 476.2 g), weight range 118.0-476.2 g; (B) *n* = 10, weight mean 172.96 \pm 79.08 g (68.5 + 91.2 + 103.9 + 115.1 + 163.4 + 198.0 + 206.5 + 210.5 + 257.5 + 315.0), weight range 68.5-315.0 g; (C) *n* = 9, weight mean 282.94 \pm 223.0 g (49.8 + 115.0 + 122.5 + 175.5 + 257.6 + 268.3 + 285.9 + 517.9 + 754.0), weight range 49.8-754.0 g; (D) *n* = 10, weight mean 170.44 \pm 186.16 g (60.6 + 60.9 + 80.2 + 80.9 + 94.9 + 97.8 + 100.4 + 113.5 + 395.4 + 619.8), weight range = 60.6-619.8 g. Details given in Table 1.




Fig. 2. (a) Experimental site in Alulu bay, Maratua Island, Indonesia; (b) *Birgus latro* crablet (cephalothorax length 20 mm); (c) *B. latro* adult in a plastic box (cephalothorax length 150 mm)

Table 1. Body weight (g) of Birgus latro individuals on different diet formulations (A-D) by the onset of experiment

	Treatments			
	A(n=8)	B (<i>n</i> = 10)	C (<i>n</i> = 9)	D (<i>n</i> = 10)
Body weight (g)	476.2	315.0	175.5	395.4
	123.5	257.5	49.8	619.8
	139.5	115.1	115.0	113.5
	118.0	103.9	285.9	94.9
	121.5	210.5	268.3	80.9
	144.3	163.4	754.0	60.6
	225.0	91.2	517.9	60.9
	224.0	198.0	122.5	97.8
		206.5	257.6	80.2
		68.5		100.4

(A) pellets (composition: wheat flour 60 %, coconut powder 30 %, fish powder 5 %, vitamin mixture 2 %, and minerals 3 %) and coconut pieces; (B) pellets (composition: wheat flour 40 %, coconut powder 50 %, fish powder 5 %, vitamin mixture 2 %, and minerals 3%) and coconut pieces; (C) pellets (composition: wheat flour 20 %, coconut powder 70 %, fish powder 5 %, vitamin mixture 2 %, and minerals 3 %) and coconut pieces; (D) coconut pieces only

Throughout the experimental period, the kept individuals of *B. latro* were daily checked for survival.

RESULTS AND DISCUSSION

The final survival rate of *B. latro* within the experiment was 90 % in treatment A, 80 % in treatment B, and 100 % in treatments C and D (Fig. 4). Because during our experiment no individuals had moulted (normal situation in these size classes of coconut crabs), the potential effect of different food treatments on *B. latro* ecdysis and growth rates could not be evaluated. In compare with a previous study (S u l i s t i o n o et al., 2019), our formulas contained a lower proportion of coconut, the hermit crabs' natural diet, but the survival rate was high in all treatment groups. Therefore, we may conclude that feeding artificial diets is feasible in further experimentation when culturing *B. latro* in captivity.



Since the kept *B. latro* fed by fresh coconuts, fruits, vegetables and fish meat can moult in captivity (H e l d, 1963; F l e t c h e r et al., 1990), future experiments on the ability to moult when fed by artificial food are recommended. If these suggested experiments would show the successful ecdysis process and low mortality in *B. latro*, the method of artificial diet could be fully introduced into practice. Also, the food preference and choice should be of attention to researchers similarly as in the congeners of *B. latro*, terrestrial hermit crabs of the genus *Coneobita* (T h a c k e r, 1996).

Once when *B. latro* is confirmed to be able to consume an artificial diet and survive the repeating moulting process, it should be possible to enrich the content of feed with various substances such as carotenoids. Carotenoids have bioactive metabolic and physiological roles and influence pigmentation, antioxidant balance and effectiveness. As a source of provitamin A, they

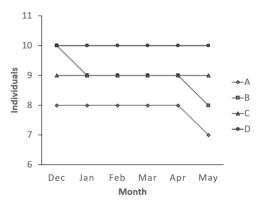


Fig. 3. Scheme of the experimental plastic box for keeping a single adult *Birgus latro* individual. The box is equipped with a cover, wooden shelter, food dish, and freshwater and seawater containers

Fig. 4. Survival rate of *Birgus latro* individuals in each food treatment (A, B, C, D) within the experimental period (December 2018–May 2019)

provide cellular protection from photodynamic damage, enhance growth, reproductive potential and ovarian development in crustaceans (L i n a n - C a b e l l o et al., 2002). Moreover, many terrestrial decapods, such as *B. latro*, retreat to their burrows where they safely consume exuviae for reingestion and calcium balance (G r e e n a w a y, 1993; Z a n o t t o, W h e a t l y, 2002). Thus, the artificial diet with an enriched content of calcium and other essential supplements can be significantly beneficial to saturate these requirements of individuals kept in captivity.

High-performance formulated feeds with several natural and synthetic supplements have been developed for the culture of many crustacean species (B o r d n e r et al., 1986; W a d e et al., 2017); thus, the present study should serve as preliminary in this regard for *B. latro*. Our findings showed that it is feasible to feed *B. latro* by an artificial diet and hence, the content of feed can be possibly easily managed as needed. This output is promising for further investigations and culture of *B. latro* with possible overlap to repatriation programmes.

CONCLUSION

Management of endangered B. latro can be supported by its breeding in captivity. Our findings showed that this anomuran crustacean is able to survive on the artificial diet, which can be perceived as the first step in its further culture. Further research activities are required to reveal how formulated content of vitamins and nutrients in the artificial diet can prevent nutritional imbalances, deficiencies and diseases in B. latro in culture. The results can form a basis for the policy on management improving with a focus on a higher survival rate of *B*. *latro* individuals kept in conservation breeding and restocking programs. Further detailed experiments focused on the keeping and breeding of B. latro are strongly recommended and required. We believe that the presented findings will be interesting for conservationists, wildlife managers, and other stakeholders dealing with this so charismatic decapod crustacean and will help improve the establishment of the species culture in captivity.

ACKNOWLEDGEMENT

Four anonymous reviewers of the present study are deeply acknowledged for their constructive comments and suggestions.

REFERENCES

Alexander HGL (1979): A preliminary assessment of the role of the terrestrial decapod crustaceans in the Aldabran ecosystem. Philosophical Transactions of the Royal Society B: Biological Sciences, 286, 241–246. doi: 10.1098/rstb.1979.0031.

- Amesbury SS (1980): Biological studies on the coconut crab (*Birgus latro*) in the Mariana Island. https://web.uog.edu/_ resources/files/ml/technical_reports/66Amesbury_1980_ UOGMLTechReport17.pdf. Accessed 2 November, 2020
- Bordner CE, D'Abramo LR, Conklin DE, Baum NA (1986): Development and evaluation of diets for crustacean aquaculture. Journal of the World Aquaculture Society, 17, 44–51. doi: 10.1111/j.1749-7345.1986.tb00553.x.
- Buden DW (2012): Coconut crabs, *Birgus latro* (Anomura: Coenobitidae), of Sorol Atoll, Yap, with remarks on the status of *B. latro* in the Federated States of Micronesia. Pacific Science, 66, 509–522. doi: 10.2984/66.4.8.
- Caro T, Morgan VM (2018): Correlates of color polymorphism in coconut crabs *Birgus latro*. Zoology, 129, 1–8. doi: 10.1016/j.zool.2018.06.002.
- Caro T, Hamad H, Rashid RS, Kloiber U, Morgan VM, Nokelainen O, Caro B, Pretelli I, Cumberlidge N, Mulder MB (2020): A case study of the coconut crab *Birgus latro* on Zanzibar highlights global threats and conservation solutions. Oryx, 55, 556–563. doi: 10.1017/S0030605319000863.
- Cumberlidge N (2020): *Birgus latro*. The IUCN Red List of Threatened Species 2020: e.T2811A126813586. https://dx.doi.org/10.2305/IUCN.UK.2020-2.RLTS. T2811A126813586.en. Accessed 15 February, 2021
- Drew MM, Harzsch S, Stensmyr M, Erland S, Hansson BS (2010): A review of the biology and ecology of the Robber Crab, *Birgus latro* (Linnaeus, 1767) (Anomura: *Coenobitidae*). Zoologischer Anzeiger – A Journal of Comparative Zoology, 249, 45–67. doi: 10.1016/j.jcz.2010.03.001.
- Fletcher WJ, Brown IW, Fielder DR (1990): Growth of the coconut crab *Birgus latro* in Vanuatu. Journal of Experimental Marine Biology and Ecology, 141, 63–78. doi: 10.1016/0022-0981(90)90158-9.
- Greenaway P (1993): Calcium and magnesium balance during molting in land crabs. Journal of Crustacean Biology, 13, 191–197. doi: 10.1163/193724093X00011.
- Hamasaki K, Sugizaki M, Dan S, Kitada S (2009): Effect of temperature on survival and developmental period of coconut crab (*Birgus latro*) larvae reared in the laboratory. Aquaculture, 292, 259–263. doi: 10.1016/j.aquaculture.2009.04.035.
- Hamasaki K, Sugizaki M, Sugimoto A, Murakami Y, Kitada S (2011): Emigration behaviour during sea-to-land transition of the coconut crab *Birgus latro*: Effects of gastropod shells, substrata, shelters and humidity. Journal of Experimental Marine Biology and Ecology, 403, 81–89. doi: 10.1016/j. jembe.2011.04.007.
- Hamasaki K, Kitada S, Yamashita S, Ishiyama N (2013): Effects of water availability and migration timing from sea to land on survival and moulting in megalopae and juveniles of the coconut crab, *Birgus latro*: implications for mass production of juveniles. Journal of Crustacean Biology, 33, 627–632. doi: 10.1163/1937240X-00002163.

- Hamasaki K, Ishiyama N, Yamashita S, Kitada S (2014): Survival and growth of juveniles of the coconut crab *Birgus latro* under laboratory conditions: implications for mass production of juveniles. Journal of Crustacean Biology, 34, 309–318. doi: 10.1163/1937240X-00002229.
- Hamasaki K, Ishiyama N, Kitada S (2015): Settlement behavior and substrate preference of the coconut crab *Birgus latro* megalopae on natural substrata in the laboratory. Journal of Experimental Marine Biology and Ecology, 468, 21–28. doi: 10.1016/j.jembe.2015.03.011.
- Helagi N, Tafatu J, Bertram I, Moore B, Linawak M, Pakoa K (2015): Status of the coconut crab *Birgus latro* in Niue. Pacific Community, Noumea.
- Held EE (1963): Moulting behaviour of *Birgus latro*. Nature, 200, 799–800. doi: 10.1038/200799a0.
- Inoue T, Hara T, Nakazato K, Oka S (2021a): Superior mechanical resistance in the exoskeleton of the coconut crab, *Birgus latro*. Materials Today Bio, 12: 100132. doi: 10.1016/j. mtbio.2021.100132.
- Inoue T, Oka SI, Hara T (2021b). Three-dimensional microstructure of robust claw of coconut crab, one of the largest terrestrial crustaceans. Materials and Design, 206: 109765. doi: 10.1016/j.matdes.2021.109765.
- Kessler CC (2006): Management implications of a coconut crab (*Birgus latro*) removal study in Saipan, Commonwealth of the Northern Mariana Islands. Micronesia, 39, 31–39.
- Krieger J, Drew MM, Hansson BS, Harzsch S (2016): Notes on the foraging strategies of the giant robber crab *Birgus latro* (Anomala) on Christmas Island: Evidence for active predation on red crabs *Gecarcoidea natalis* (Brachyura). Zoological Studies, 55: e6. doi: 10.6620/ZS.2016.55-06.
- Lavery S, Moritz C, Fielder DR (1996): Indo-Pacific population structure and evolutionary history of the coconut crab *Birgus latro*. Molecular Ecology, 5, 557–570. doi: 10.1046/j.1365-294X.1996.00125.x.
- Linan-Cabello MA, Paniagua-Michel J, Hopkins PM (2002): Bioactive roles of carotenoids and retinoids in crustaceans. Aquaculture Nutrition, 8, 299–309. doi: 10.1046/j.1365-2095.2002.00221.x.
- Loganimoce E, Tukana M, Bainivesi V, Rachna P, Titoko V, Shedrawi G (2020): Using local knowledge to guide coconut crab science in Fiji. SPC Fisheries Newsletter, 162, 27–31.
- Maillaud C, Lefebvre S, Sebat C, Barguil Y, Cabalion P, Cheze M, Hnawia E, Nour M, Durand F (2010): Double lethal coconut crab (*Birgus latro* L.) poisoning. Toxicon, 55, 81–86. doi: 10.1016/j.toxicon.2009.06.034.
- Ng PKL, Wowor D (2019): The vampire crabs of Java, with descriptions of five new species from Mount Halimun Salak National Park, West Java, Indonesia (Crustacea: Brachyura: Sesarmidae: Geosesarma). Raffles Bulletin of Zoology, 67, 217–246. doi: 10.26107/RBZ-2019-0018.
- Nokelainen O, Stevens M, Caro T (2018): Colour polymorphism in the coconut crab (*Birgus latro*). Evolutionary Ecology, 32, 75–88. doi: 10.1007/s10682-017-9924-1.

- Ohashi K, Hamasaki K, Dan S, Kitada S (2019): Artificial incubation and hatching of embryos of the coconut crab *Birgus latro* (Decapoda: Anomura: Coenobitidae). Crustacean Research, 48, 1–10. doi: 10.18353/crustacea.48.0 1.
- Oka SI, Tokutake K, Inoue T (2021): Growth analysis and population size estimation of coconut crabs based on a large recapture dataset. Crustacean Research, 50, 145–150. doi: 10.18353/crustacea.50.0 145.
- Patankar V, D'Souza E (2012): Conservation needs of the coconut crab *Birgus latro* on the Nicobar Islands, India. Oryx, 46, 175–178. doi: 10.1017/S0030605311000408.
- Patoka J, Blaha M, Kouba A (2017): Cherax acherontis (Decapoda: Parastacidae), the first cave crayfish from the Southern Hemisphere (Papua Province, Indonesia). Zootaxa, 4363, 137–144. doi: 10.11646/zootaxa.4363.1.7.
- Read JL, Argument D, Moseby KE (2010): Initial conservation outcomes of the Tetepare Island Protected Area. Pacific Conservation Biology, 16, 173–180. doi: 10.1071/PC100173.
- Sato T, Yoseda K (2008): Reproductive season and female maturity size of coconut crab *Birgus latro* on Hatoma Island, southern Japan. Fisheries Science, 74, 1277–1282. doi: 10.1111/j.1444-2906.2008.01652.x.
- Sugizaki M, Hamasaki K, Dan S, Kitada S (2010): Growth and morphogenesis of larvae reared at different temperatures, and mass culture of larvae in the coconut crab *Birgus latro* (Decapod, Coenobitidae). Aquaculture Science, 58, 135–142. doi: 10.11233/aquaculturesci.58.135.
- Sulistiono, Kamal MM, Butet NA (2009): Preliminary study of coconut crab (*Birgus latro*) rearing in captive ponds. Jurnal Akuakultur Indonesia, 8, 101–107. (in Indonesian)
- Sulistiono, Affandi R, Supyan (2014): Study on resources and domestication effort of crablet (*Birgus latro*) for conservation. Research report, Bogor Agricultural University. (in Indonesian)
- Sulistiono, Affandi R, Supyan (2016): Effort on survival rate and growth increase of coconut crab through artificial feed (formulation) with higher calcium content for conservation. Research report, Bogor Agricultural University. (in Indonesian)
- Sulistiono, Ridwan, Jusadi D, Samson S, Serosero R (2019): Study on the coconut crab (*Birgus latro*) in-situ rearing in Derawan Islands, Indonesia: Feeding artificial food (part 1). AACL Bioflux, 12, 1918–1928.
- Thacker RW (1996): Food choices of land hermit crabs (*Coenobita compressus* H. Milne Edwards) depend on past experience. Journal of Experimental Marine Biology and Ecology, 199, 179–191. doi: 10.1016/0022-0981(95)00192-1.
- Wade NM, Gabaudan J, Glencross BD (2017): A review of carotenoid utilisation and function in crustacean aquaculture. Reviews in Aquaculture, 9, 141–156. doi: 10.1111/raq.12109.
- Wang FL, Hsieh HL, Chen CP (2007): Larval growth of the coconut crab *Birgus latro* with a discussion on the development mode of terrestrial hermit crabs. Journal of Crustacean Biology, 27, 616–625. doi: 10.1651/S-2797.1.

- Yonvitner, Patoka J, Yuliana E, Bohata L, Tricarico E, Karella T, Kouba A, Reynolds JD (2020): Enigmatic hotspot of crayfish diversity at risk: Invasive potential of non-indigenous crayfish if introduced to New Guinea. Aquatic Conservation, 30, 219–224. doi: 10.1002/aqc.3276.
- Yorisue T, Iguchi A, Yasuda N, Yoshioka Y, Sato T, Fujita Y (2020): Evaluating the effect of overharvesting on genetic diversity and genetic population structure of the coconut

crab. Scientific Reports, 10: 10026. doi: 10.1038/s41598-020-66712-4.

Zanotto FP, Wheatly MG (2002): Calcium balance in crustaceans: Nutritional aspects of physiological regulation. Comparative Biochemistry and Physiology Part A: Molecular and Integrative Physiology, 133, 645–660. doi: 10.1016/ S1095-6433(02)00202-7.

Corresponding Author

doc. Ing. Jiří P a t o k a, Ph.D., DiS., Czech University of Life Sciences Prague, Faculty of Agrobiology, Food and Natural Resources, Department of Zoology and Fisheries, Kamýcká 129, 165 00 Prague 6-Suchdol, Czech Republic, phone: +420 724 810 365, e-mail: patoka@af.czu.cz